

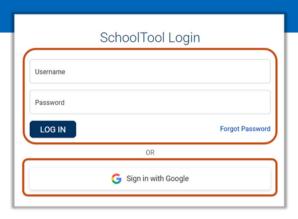
# Guide to the PARENT PORTAL

## 1. LOG IN

Enter your district provided **username** and **password.** 

OR

Click to sign in with Google.

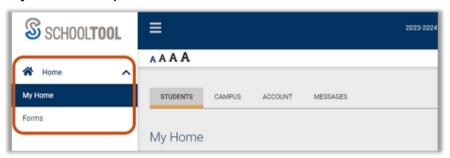


## 2. THE SCHOOLTOOL MENU

Use the **menu on the left** to navigate between sub-modules, which may include My Home and Forms depending on your district's settings.

My Home will allow you to view your student(s) and their information.

Forms will allow you to complete and review forms that have been shared with you.



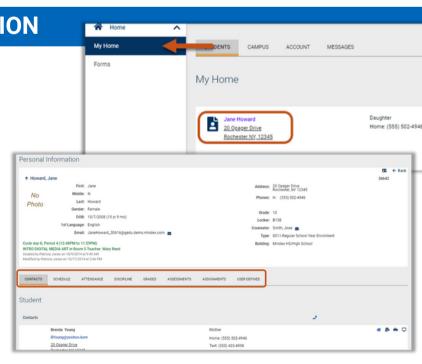
## 3. VIEWING STUDENT INFORMATION

Click on the **My Home sub-module.** Then click on the photo or name of the student you wish to view. This will bring you to the **student record**.

Here, you can view the **Personal Information** section at the top.

Underneath this area, you may select to view various **tabs for more information**, based on your district's settings.

See the next page for more information on each tab.





# Guide to the PARENT PORTAL

## PARENT PORTAL TABS

\*Note: Tabs vary by district

#### **CONTACTS TAB**

This tab displays contacts listed for the selected student.

Icons to the right of each contact will show their contact rights.

Icon	Contact Right
*	Primary contact
Ş	Receives mail
<b>⇔</b>	Pickup
Ď	Parent Portal

**TIP:** Click the → button above all contacts to view the call order for contacts.

Click the button at the top right of the personal info section to request contact changes.



#### **SCHEDULE TAB**

View the student schedule in Standard or Grid format. If enabled, click the printer to print the schedule.



### **ATTENDANCE TAB**

View attendance data for Daily or Course Attendance by year. When viewing Course Attendance, click the ## button, to view attendance tallies.



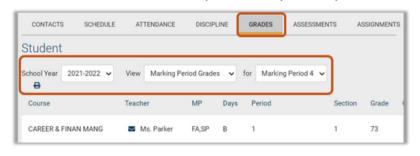
#### **DISCIPLINE TAB**

View Discipline Incidents by year.



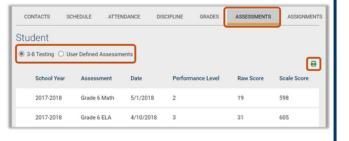
#### **GRADES TAB**

View *published* student grades by year and marking period. If enabled, click the printer to print report cards.



#### **ASSESSMENTS TAB**

View 3-8 Testing and User Defined Assessments. Click the printer to print 3-8 Assessment scores.



### **ASSIGNMENTS TAB**

View course assignments and their grades for selected courses by marking period.

